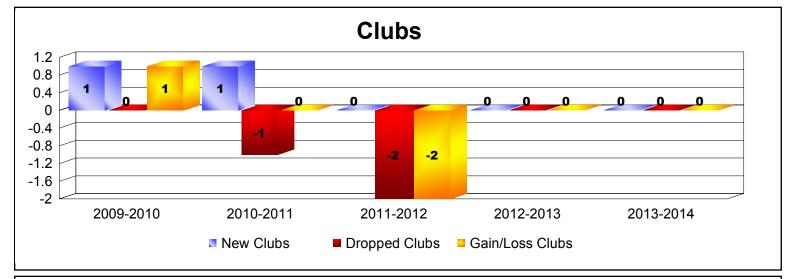
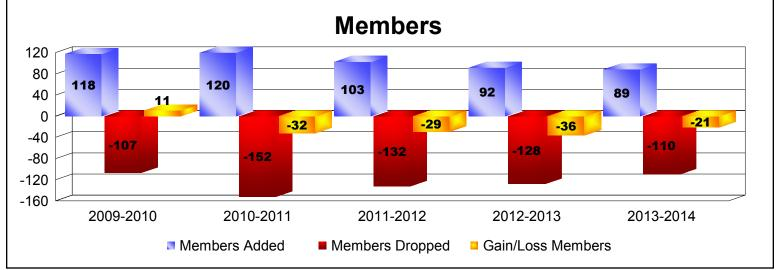
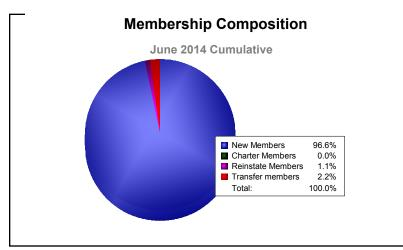
District 9 NC

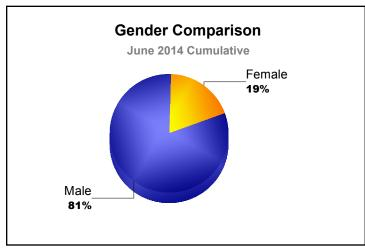
As of June 2014 Cumulative

Year	New Clubs	Dropped Clubs	Gain/ Loss Clubs	New Members	Charter Members	Reinstate Members	Transfer Members	Total Member Added	Total Members Dropped	Gain/ Loss Members
2009-2010	1	0	1	88	20	2	8	118	-107	11
2010-2011	1	-1	0	70	35	12	3	120	-152	-32
2011-2012	0	-2	-2	95	0	4	4	103	-132	-29
2012-2013	0	0	0	88	2	0	2	92	-128	-36
2013-2014	0	0	0	86	0	1	2	89	-110	-21
Average	0	-1	0	85	11	4	4	104	-126	-21









MBR0065 Page 1 of 1 9/2/2014 12:31:06PM